# IIS 125 SM



## DESCRIPTION

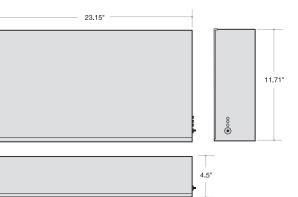
П

The IOTA IIS 125 SM is a UL Listed stand-alone modified sine wave output inverter designed to provide power to designated emergency lighting fixtures. In a power loss situation, the IOTA IIS 125 SM will supply 125W of power from the onboard battery supply. The IOTA IIS 125 SM works in conjunction with incandescent, LED, and fluorescent lamp and fixture types and will automatically run switched, normally-on, or normally-off designated emergency fixtures. The **IIS 125 SM** is ideal for applications requiring an emergency source for lighting arrangements that utilize multiple lamp and fixture types. The IOTA IIS 125 SM features increased inrush capability to prevent shutdown caused by inrush currents, allowing operation of loads at the full rated output of the unit with no need for circuit de-rating. The **IIS 125** SM features a surface mount design and comes with a three-year warranty and seven-year pro-rata battery warranty.

## SPECIFICATIONS

Input Voltage	
Input Rating (bulk)	
Output Voltage	(Dual) 120/277V, 60Hz
Output Power	
Lamps Operated	LED, Fluorescent, Incandescent
Transfer Time	less than 50 milliseconds
Emergency Operation	
Voltage Regulation (emergency	)+/- 10%
Frequency Regulation (emerge	ncy)+/- 3%
Load Power Factor Range	
Operating Temp	
Battery	
Weight	
Certifications	

DIMENSIONS



TYPE:				
PROJEC	Ŧ			

COMMENTS

MODEL NO:

LOAD CAPABILITY

125 Watts

**FIXTURE TYPES** 

LED

Fluorescent Incandescent

#### **Product Advantages**

#### Operates loads to its fully-rated capacity. Inrush capability eliminates need for circuit de-rating.

#### FEATURES

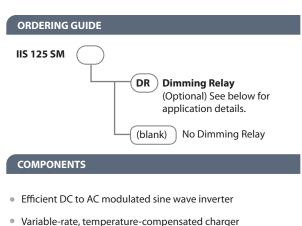
- UL 924 Listed
- cUL Listed to CSA C22 No. 141
- Emergency lighting supplied from one convenient source
- Operates LED, incandescent, and fluorescent fixtures ۲
- Surface mount design
- Includes momentary contact test switch, yellow ready indicator, green inverter-on indicator, and red charging indicator
- Dual voltage 120/277 60Hz .
- . Replaceable output fuse protection
- Efficient DC to AC modified sine wave inverter .
- Variable-rate, temperature-compensated charger
- Valve Regulated Lead Acid (VRLA) battery provides • long life and is maintenance free
- Line voltage allows for remote mounting of . emergency fixtures at distances up to 1000 feet
- Low Battery Voltage Disconnect and Line Latch Protection
- Allows for emergency operation of switched or unswitched fixtures
- Dimming Relay option for 0-10V dimming applications
- Meets or exceeds all National Electrical Code and Life Safety Code Emergency Lighting Requirements
- Durable 18-gauge steel housing design with white semi-gloss powder-coat paint finish
- 3/7 Pro-Rata Warranty



IOTA REV 061421

**IIS INVERTERS** 

# IIS 125 SM 125W SURFACE MOUNT UNIT INVERTER SYSTEM



- 12V maintenance-free Valve Regulated Lead Acid (VRLA) battery

#### CONSTRUCTION

18-gauge steel housing

# **TYPICAL WIRING**

#### **IIS 125 SM SAMPLE SPECIFICATION**

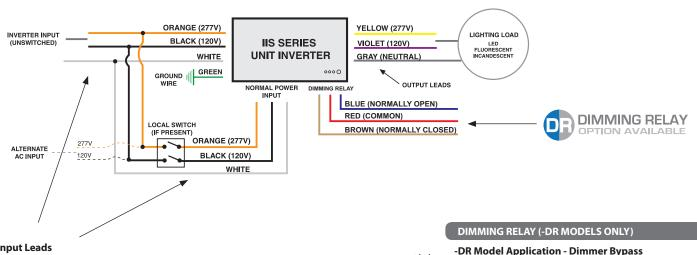
Emergency lighting shall be provided by inverter unit equipment designed to operate designated incandescent, fluorescent and LED fixtures on emergency power at their full nominal lumen rating during the full 90-minute emergency discharge cycle. System output will be rated at 125 watts for 90 minutes and provide fused output connections to the load. The system's voltage rating shall be field selectable 120 or 277 VAC input/output.

The inverter unit shall allow for connected emergency fixture(s) to be normally on, normally off, switched or dimmed without affecting lamp operation during a power failure. Upon utility power loss, the inverter unit shall operate the connected load at 100% of its rated output regardless of the local switch position, and will provide power to emergency fixtures at distances of up to 1000 feet.

The housing shall be designed for surface mount installation requirements and manufactured using 18-gauge steel with a white hammer semi-gloss scratch-resistant baked-on powder coat paint finish.


The unit's electronics shall include a self-contained inverter section with a fully automatic, thermal-compensating variable-rate battery charger, AC lockout feature, low battery voltage disconnect, DC overload, short circuit and brownout protection as standard. The unit shall utilize a sealed lead calcium battery with a 10-year design life. The inverter system shall be UL 924 Listed and labeled. The unit shall be covered under a 3-year warranty on the electronics and battery and a 7-year pro-rata warranty on the battery. It shall meet or exceed the requirements of UL 924, NFPA 101 Life Safety Code, NFPA 70 National Electrical Code, OSHA and State and Local codes.

The inverter unit shall be IOTA model IIS 125 SM.



### **Input Leads**

The IIS Inverter utilizes two sets of input leads: one to provide unswitched power to the inverter system and a second to serve as a normal power input to the lighting load. Any switch for the designated emergency circuit will be present on the Normal Power Input leads. For Emergency Operation Only applications, the Normal Input leads are not needed and would remain disconnected and capped.



#### -DR Model Application - Dimmer Bypass

The Dimming Relay contacts (on -DR models only) provide electrical continuity during normal power conditions allowing your dimming signal to operate the luminaire in the desired, dimmed state. When the inverter transfers into the emergency mode, the dimming relay contacts electrically open the 0-10 dimming reference signal forcing the luminaire to operate at full lumen output regardless of dimmer setting.

#### Warranty: 3-Year Limited Warranty

Complete warranty terms located at www.acuitybrands.com/CustomerResources/Terms and conditions.aspx