

FEATURES & SPECIFICATIONS

INTENDED USE — For wall or ceiling mounting, vertical or horizontal. The WL combines digital LED lighting and controls technologies with high-performance optical design to offer the most advanced wall-mount luminaire for general ambient lighting applications. High-efficacy light engine delivers long life and excellent color, ensuring a superior quality lighting installation that is highly efficient and sustainable.

CONSTRUCTION — Housing is roll formed from code-gauge steel.

Refractor is retained in die cast ends providing secure installation and easy maintenance.

Decorative die-cast end caps provide added durability.

Finish: End caps are post-painted in white polyester powder coat for smooth finish. Post-painted channel available by selecting PAF option.

OPTICS — Impact modified linear faceted refractor. Optically engineered for superior light distribution and maximum efficacy.

Crescent-shape linear faceted refractor system obscures and integrates individual LED images and uniformly washes fixture surface with light.

ELECTRICAL - Long-life LEDs, coupled with high-efficiency drivers, provide superior quantity and qualityof illumination for extended service life. 90% LED lumen maintenance at 60,000 hours (L90/60,000). The LFDs have a CRI of 82.

eldoLED driver options deliver choice of dimming range and choice for control, while assuring flicker-free, low-current inrush, 89% efficiency and low EMI.

Driver disconnect provided where required to comply with US and Canadian codes.

Optional nLight® embedded controls continuously monitor system performance and allow for constant lumen management function.

Lumen Management: Unique lumen management system (option N80) provides onboard intelligence that actively manages the LED light source so that constant lumen output is maintained over the system life, preventing energy waste created by the traditional practice of over-lighting.

SENSOR — Integrated sensor (individual control): Sensor Switch MSD7 (Passive Infrared (PIR)) integrated occupancy sensor photocell allows the luminaire to power off when the space is unoccupied. See page 4 for more details on the integrated sensor.

Integrated Sensor (nLight Wired Networking): The sensor is nLight-enabled, meaning it has the ability to communicate over an nLight network. When wired using CAT-5 cabling with other nLight-enabled sensors, power packs, or WallPods, an nLight control zone is created. Once linked to a Gateway, directly or via a Bridge, the zone becomes capable of remote status monitoring and control via SensorView software. See page 4 for the nLight sensor options.

Interated Smart Sensor (nLight AIR Wireless Platform): The RES7 sensor is nLight AIR enabled, meaning it has the ability to communicate over the wireless nLight control platform. It is available with an automatic dimming photocell, and either a digital PIR or a dual technology occupancy sensor. It pairs to other luminaires and wall switches through our mobile app, CLAIRITY, which allows for simple sensor adjustment. See page 4 for more details on the Integrated Smart Sensor.

LISTINGS — CSA certified to meet U.S. and Canadian standards. Suitable for damp location.

Patents pending. DesignLights Consortium® (DLC) qualified product. Not all versions of this product may be DLC qualified. Please check the DLC Qualified Products List at www.designlights.org/QPL to confirm which versions are qualified.

 $\textbf{GOVERNMENT PROCUREMENT} \longrightarrow \text{BAA} - \text{Product with the BAA option qualifies as a domestic end}$ product under the Buy American Act as implemented in the FAR and DFARS. Product with the BAA option also qualifies as manufactured in the United States under DOT Buy America regulations. BABA – Build America Buy America: Product with the BAA option also qualifies as produced in the United States under the definitions of the Build America, Buy America Act.

Please refer to www.acuitybrands.com/buy-american for additional information.

WARRANTY — 5-year limited warranty. This is the only warranty provided and no other statements in this specification sheet create any warranty of any kind. All other express and implied warranties are disclaimed. Complete warranty terms located at: www.acuitybrands.com/support/warranty/terms-and-

NOTE: Actual performance may differ as a result of end-user environment and application. All values are design or typical values, measured under laboratory conditions at 25 °C. Specifications subject to change without notice.

Catalog Humber	
lotes	
уре	



Wall bracket & Surface Mount LED















Embed nLight® controls today. Prepare for tomorrow.

Nov	v	Tomorrow
8	User-friendly install	Scalability
\	Enhanced energy savings	Space configuration
	Code compliance	Future-ready

****** Capable Luminaire

This item is an A+ capable luminaire, which has been designed and tested to provide consistent color appearance and out-of-the-box control compatibility with simple commissioning.

- All configurations of this luminaire meet the Acuity Brands' specification for chromatic consistency
- This luminaire is part of an A+ Certified solution for nLight® or XPoint™ Wireless control networks when ordered with drivers marked by a shaded background*

To learn more about A+, visit www.acuitybrands.com/aplus.

*See ordering tree for details

COMMERCIAL INDOOR WL4-LED



ORDERING INFORMATION Lead times will vary depending on options selected. Consult with your sales representative. Example: WL4 30L EZ1 LP840					
WL4					
Series Lum	nens ¹	Voltage	Driver	Colortemperature	nLight Interface
WL4 4' wall-mount LED 20L 30L 40L	3000 lumens	(blank) MVOLT 347 347V	EZ1 eldoLED dims to 1%, 0-10V EZB eldoLED dims to dark, 0-10V GZ1 Dims to 1% (0-10V dimming)² GZ10 Dims to 10% (0-10V dimming)² SLD Step-level dimming³	LP830 3000 K LP835 3500 K LP840 4000 K LP850 5000 K	nLight Wired (blank) No nLight® interface N80 nLight® with 80% lumen management N80EMG nLight® with 80% lumen management. For use with generator supply EM power ⁴ N100 nLight® without lumen management N100EMG nLight® without lumen management. For use with generator supply EM power ⁴ nLight Wireless (blank) No nLight® interface

Control 6	Standby	mode ⁹	Options		Finish 12	
(blank) No nLight control NES7 nLight® nES 7 PIR integral occupancy sensor 7 NESPDT7 nLight® nES 7 DCX PIR integral occupancy sensor with automatic dimming photocell? NESTADCX nLight® nES 7 ADCX PIR integral occupancy sensor with automatic dimming photocell? NLight Wireless RES7 nLight AIR control with PIR integral occupancy sensor and automatic dimming photocell RES7PDT nLight AIR control with PDT dual technology integral occupancy sensor and automatic dimming photocell Individual Control MSD7 Sensor Switch® MSD 7 PIR Integral Occupancy Control®	(blank) DIM10 DIM50 NOC	Fixture turns off when unoccupied Fixture dims to approximately 10% light output when unoccupied Fixture dims to approximately 50% light output when unoccupied NOC Occupancy sensor disabled ¹⁰	EL7L EL14L E10WLCP SC BAA BDP	700 nominal lumen battery pack (Noncompliant with CA T20) 11 1400 nominal lumen battery pack (Noncompliant with CA T20) 11 EM Self-Diagnostic battery pack, 10W Constant Power, Certified in CA Title 20 MAEDBS 11 Surface conduit end cap provisions Buy America (n) Act and/or Build America Buy America Qualified Factory Installed Ballast Disconnect Plug	(blank) PAF	White Paint After Fabrication White

- Approximate lumen output.
- Not available with any Controls or sensor options.
- Not available with nLight Interface or Controls.
- nLight EMG option requires a connection to existing nLight network. Power is provided from a separate N80 or N100 enabled fixture
- Must order with RES7, RES7PDT, or module. Only availble with EZ1 driver.
- See sensor options on page 4.
- Requires N80, N100, N80EMG, or N100EMG.
- Not available with nLight options or EZB.
- Not available with nLight Wireless sensor options.
 Can only be ordered in conjunction with EZ1, NLTAIR2, RES7/RES7PDT. Occupancy sensor disabled at factory but can be re-enabled upon commissioning.
 Not available with 347V.
- 12 For additional paint finishes, refer to <u>Architectural Colors</u>.



nLight® Wired Control Accessories: Order as separate catalog number. Visit www.acuitybrands.com/products/controls/nlight. WallPod stations Model number Occupancy sensors Model number 0n/0ff nPODM [color] Small motion 360°, ceiling (PIR / dual tech) nCM 9 RJB / nCM PDT 9 RJB On/Off & raise/lower nPODM DX [color] Large motion 360°, ceiling (PIR / dual tech) nCM10 RJB / nCM PDT 10 RJB nPOD GFX [color] Wall switch with raise/lower nWSX PDT LV DX [color] Graphic touchscreen **Photocell controls** Model number Cat-5 cable (plenum rated) Model number Full range dimming nCM ADCX RJB 10' cable CAT5 10FT J1 30' cable CAT5 30FT J1

nLight® AIR Control Accessories:
Order as separate catalog number. Visit www.acuitybrands.com/products/controls/nlightair.

Wall switches	Model number
On/Off single pole	rPODB [color] G2
On/Off two pole	rPODB 2P [color] G2
On/Off & raise/lower single pole	rPODB DX [color] G2
On/Off & raise/lower two pole	rPODB 2P DX [color] G2
On/Off & raise/lower single pole	rPODBZ DX WH G2

ORDERING INFORMATION

r	CMS	Example: RCMS PDT 10 AR G2					
s	Series/Detection Occupancy Detection		Lens (Required)	Operating Mode	Generation		
	RCMS nLight AIR occupancy and daylight sensor	(blank) PIR Detection PDT Dual Tech PIR/ Microphonics	10 Large Motion/Extended Range 360° 9 Small Motion/Extended Range 360° 6 High Bay 360° Lens	(blank) None AIR Auxiliary Relay	G2 Generation 2 compatibility		











nLight Platform

nLight embedded fixtures offer:	Customers get:
Manual Dimming	Convenience and visual comfort for occupants
Motion Sensing and/or Daylight Harvesting	Energy savings and code compliance
Fixture or Group Level Control	Ability to configure lighting to the space requirements
Flexibility	Ease of fixture moves, adds and changes
Wireless Wall Switch (nLight AIR Only)	Ease and flexibility of placement
Astronomical and Time of Day Scheduling	Energy savings and building security
Scalable Solution	nLight controls to grow with your business
Future-Ready	nLight platform to set foundation for future upgrades and capabilities

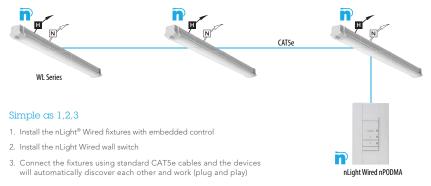
nLight Air Wireless



- 1. Install the nLight® AIR fixtures with embedded smart sensor
- 2. Install the wireless battery-powered wall switch
- 3. With CLAIRITY app, pair the fixtures with the wall switch and if desired, customize the sensor settings for the desired outcome



nLight Wired Networking



Basic nLight Zone

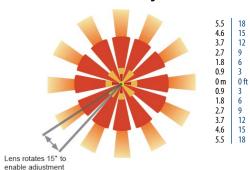


	Sensor Options					
Option Automatic		Occupancy Sensing		nLight Wired	nLight AIR	
Орсіон	Dimming Photocell	PIR	PDT	Networking	Networking	
MSD7		Х				
NES7		Х		Χ		
NES7ADCX	Х	Х		Х		
NESPDT7			Х	Х		
RES7	Х	Х			Х	
RES7PDT	Х	Х	Х		Х	

Sensor Coverage Pattern Mini 360° Lens

- Recommended for walking motion detection from mounting heights between 8 ft (2.44 m) and 20 ft (6.10 m)
- Initial detection of walking motion along sensor axes at distances of 2x the mounting height up to 15 ft (4.57 m) and 1.75x up to 20 ft (6.10 m).
- Provides 12 ft (3.66 m) radial detection of small motion when mounted at 9 ft (2.74 m)
- Initial detection will occur earlier when walking across sensor's field of view than when walking directly at sensor





Integrated Sensor with Individual Control

The MSD7 PIR occupancy sensor is ideal for areas without obstructions and where daylight harvesting may be desired. Suggested applications include, but not limited to, hallways, corridors, storage rooms, and breakrooms or other areas where people are typically moving.

nLight Wired Networking

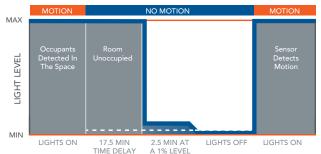
The nES 7 is ideal for small rooms without obstructions or areas with primarily walking motion. Ideal areas include hallways, corridors, storage rooms, and breakrooms. Additionally, the NES7ADCX includes an integrated photocell, which enables daylight harvesting controls.

For areas like restrooms, private offices, open offices, conference rooms or any space with obstructions, the nES PDT 7 dual technology sensor is recommended. The nES PDT 7 utilizes both PIR (passive infrared) and Microphonics technologies to detect occupancy.

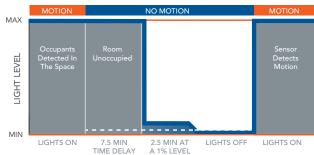
nLight AIR Wireless

nLight AIR is the ideal solution for retrofit or new construction spaces where adding additional wiring can be labor intensive and costly. nLight AIR is available with or without an integral sensor. The integrated RES7 or RES7PDT smart sensors are part of each luminaire in the nLight AIR network, which can be grouped to control multiple luminaires. The granularity of control with the digital PIR occupancy detection and daylight sensing makes a great solution for any application.

Sequence of Operation



Sequence of Operation



*The presetting on the automatic dimming photocell is 5fc.

WL4 Wall Bracket & Surface Mount LED

Performance Data					
Lumen package	Input watts	Lumens	LPW		
20L LP830	18.7	2050	110		
20L LP835	18.7	2152	115		
20L LP840	18.7	2255	121		
20L LP850	18.7	2410	129		
30L LP830	28.2	2952	105		
30L LP835	28.2	3095	110		
30L LP840	28.2	3251	115		
30L LP850	28.2	3239	115		
40L LP830	39.5	3927	99		
40L LP835	39.5	4124	104		
40L LP840	39.5	4325	110		
40L LP850	39.5	4571	116		

DIMENSIONS

All dimensions are inches (centimeters) unless otherwise noted.

Specifications	
Length: with sensor - 50-15/16 (129.46	3-11/16 (9.3)
without sensor - 46-13/16 (118.90	0)
Height: with sensor - 3-7/8 (9.7)	4-3/4 Without sensor (12.0)
without sensor - 3-11/16 (9.3)	
Width: 4-3/4 (12.1)	3.7/8 (9.7) 4-3/4 With sensor

How to Calculate Estimated Lumens in Emergency Mode

Use the formula below to estimate the delivered lumens in emergency mode

Delivered Lumens = 1.25 x P x LPW

 $P = 0 uput \ power \ of \ emergency \ driver. \ P = 10W \ for \ E10WLCP \ option.$

LPW = Lumen per watt rating of the luminaire. This information is available on the ABL luminaire spec sheet.

 $LPW = Lumen \ per \ watt \ rating \ of \ the \ luminaire. \ LPW \ information \ available \ in \ Performance \ Data \ section.$

MOUNTING DATA

For unit installation; surface ceiling or wall mounting.

