

## FEATURES & SPECIFICATIONS

INTENDED USE — Suitable for applications requiring attractive edge-lit exit signage, universal installation and low energy consumption.

**CONSTRUCTION** — Extruded brushed aluminum finish.

Clear acrylic panels- letters measure 6" high with 3/4" stroke, with 100 ft viewing distance rating, based upon UI 924 standard

For single-face clear panels, EXIT is seen as a reversed image from the back.

OPTICS — LEDs mounted on printed circuit board. The typical life of the exit LED lamp is 5 years, based on 24/7 operation.

The LED operating frequency is 120Hz.

ELECTRICAL — Dual voltage input capacity (120/277V).

Battery: (EL Option) – Sealed, maintenance free nickel-cadmium battery delivers 90 minutes capacity to emergency lamps. Test switch provides manual activation of 30-second diagnostic testing for on-demand visual inspection.

Self-diagnostic testing (EL Option Only) for 30 seconds every 30 days and 90 minutes annually. Diagnostic evaluation of LED light source, AC to DC transfer, charging and battery condition.

**INSTALLATION** — EDG – Universal mounting canopy for top or end mount. Back mount standard for single face only. Canopy provided.

EDGR - Recessed mounting. Bar hanger and brackets provided for both new or restricted ceiling access installation applications. Available for use in drop ceiling applications. Back wall mount (WM) option.

Universal directional indicators. Field selected and attached.

LISTINGS — UL damp location listed 32°-122°F (0°-50°C) standard. Meets UL924. NFPA 101 (current Life Safety Code), NEC and OSHA illumination standards. Meets all applicable FCC Title 47, Part 15, Subpart B requirements.

#### **Government Procurement:**

BUY AMERICAN ACT — Product with the BAA option is assembled in the USA and meets the Buy America(n) government procurement requirements under FAR, DFARS and DOT regulations.

Please refer to www.acuitybrands.com/buy-american for additional information.

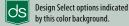
WARRANTY — 5-year limited warranty (Battery is prorated). This is the only warranty provided and no other statements in this specification sheet create any warranty of any kind. All other express and implied warranties are disclaimed. Complete warranty terms located at: www.acuitybrands.com/support/warranty/terms-and-conditions

**NOTE**: Actual performance may differ as a result of end-user environment and application. All values are design or typical values, measured under laboratory conditions at 25 °C. Specifications subject to change without notice.

† Exit Signs Certified in the CA Title 20 Appliance Efficiency Database.



Items marked by a shaded background gualify for the Design Select program and ship in 15 days or less. To learn more about Design Select, visit www.acuitybrands.com/designselect.



\*See ordering tree for details

#### **ORDERING INFORMATION**

For shortest lead times, configure products using **bolded options**. Family Housing color Number of faces Letter color Operations **Options** EDG Surface mount Brushed 1 Single face Red on clear RMR Red on mirror<sup>2</sup> (blank) (blank) R (blank) AC only LED edge-lit exit aluminum (single face only)<sup>1</sup> 2 Double face GMR EL Nickel-cadmium battery WM Green on mirror<sup>2</sup> EDGR **Recessed LED** G Green on clear W White RW Red on white<sup>3</sup> X2 Lamp wired on two separate AC BAA edge-lit exit (single face only)<sup>1</sup>

					<b>.</b>	
	Order as separate item.			1 2 3 4	Available with single and double fa White panel standard for double an Both circuits can be energized at the	nd single face. e same time.
ELA US12 ELA W US12 ELA WG1	12" stem kit with brushed aluminum can 12" stem kit with white canopy <sup>8</sup> Wireguard (13 3/4"H x 15 1/4"W x 6" D, b	.,		6 7	Not available with EL and SD option Available with EL option only. Available on EDGR single face only See spec sheet <u>ELA-StemKits</u> . Only a	

GW

Green on white

SD

Notes

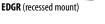
Туре



QUANTUN	7

LED Edge-Lit Exits







EDG	(End Mount)	

Length: 13 (33.0) Depth: 5-1/2(14.0)

EDG (Back Mount)

Height: 11-1/8 (28 3)

Shipping Weight: 4 lbs (1.8 kgs)

circuits (specify 120V or 277V)<sup>4,5</sup>

Self-diagnostics<sup>6</sup>

Length: 13 (33.0) Depth: 3 (7.6)

Height: 11-1/8 (28.3)

Depth: 4-5/16 (11.0) Height: 11-3/4 (29.8) Shipping Weight: 4 lbs (1.8 kgs)

EDG (Top Mount)

Length: 13-5/8 (34 6)

Shipping Weight : 4 lbs (1.8 kgs) EDGR

Specifications

Length: 13 (33.0) Depth: 1-3/4 (4.4) Height: 8 (20 3) Shipping Weight: 6.8 lbs (3.1 kgs) Shipping Weight (WM option): 8.1 lbs (3.7 kgs)

None

All dimensions are inches (centimeters) unless otherwise noted.

#### Example: EDG 1 R EL

Recessed wall mount<sup>7</sup>

Buy America(n) Act

Compliant

## **SPECIFICATIONS**

ELECTRICAL	ELECTRICAL					
Primary Circuit						
_	Typical LED life <sup>1</sup>	Supply voltage	E	DG	EDGR	
Туре			Input Watts	Max amps.	Input Watts	Max amps.
Red LED	>5 years	120	2.5	0.020	3.8	0.030
AC only		277	2.8	0.010	4.5	0.014
Green LED	>5 years	120	2.2	0.020	3.8	0.030
AC only		277	2.2	0.010	4.5	0.020
Red LED	>5 years	120	3.0	0.030	3.8	0.031
emergency		277	3.1	0.010	4.5	0.015
Green LED	>5 years	120	2.6	0.020	3.8	0.031
emergency		277	2.8	0.010	4.5	0.020

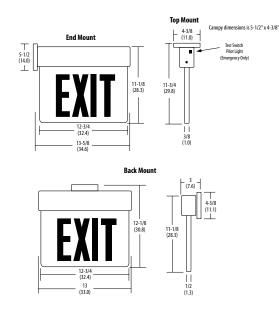
BATTERY (EL option)						
Sealed Nickel-Cadmium						
Shelf life²	Typical life <sup>2</sup>	Maintenance <sup>3</sup>	Temperature range <sup>4</sup>			
3 years	6-8 years	none	32-122°F (0-50°C)			

Notes

- 1. Based on 24/7 operation. The typical life of the exit LED lamp is 5 years.
- 2. At 77°F (25°C).
- 3. All life safety equipment, including emergency lighting for path of egress must be maintained, serviced, and tested in accordance with all National Fire Protection Association (NFPA) and local codes. Failure to perform the required maintenance, service, or testing could jeopardize the safety of occupants and will void all warranties.
- 4. Temperature range where unit will provide capacity for 90 minutes. Higher and lower temperatures affect life and capacity.

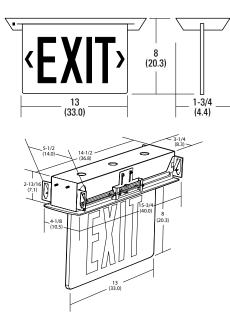
# MOUNTING

### EDG

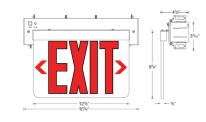


#### EDGR

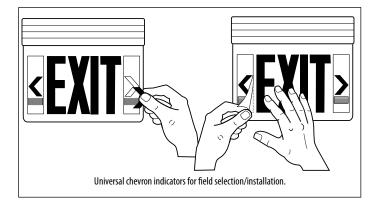
**Note**: For drop ceiling applications refer to the standard installation section of the instruction sheet. Not applicable for "bracket mount" installation.



### **EDGR WM option**



## **KEY FEATURES**



🥼 LITHONIA LIGHTING