## $\bigwedge C U L U X^{\circ}$



# **AX4 Series**

Architectural Recessed Lighting



## Quiet Ceilings that Inspire... the Aculux difference

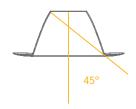
Aculux AX series is the most precise and highest performing family of architectural luminaires from Aculux. Designed for the most discerning lighting designers, the updated 4-inch aperture AX4 delivers up to 3200 lumens while offering more precise beam options than ever before. This comprehensive family of downlights, adjustable and wall wash luminaires provide industry best cutoff and glare control to deliver quiet ceilings that inspire.






**Spot On! Precision Optics** 

Now available with 11 smooth, striation free optical distributions. Use the high center-beam distributions for high contrast accent applications or utilize the wide batwing distribution for uniform general illumination. The wide batwing distribution provides 1.1 S:MH, equivalent to 80° distributions from competitors, without sacrificing visual cutoff.




#### **Exceptional Glare Control**

AX series delivers exceptionally quiet ceilings by employing an industry best 45° visual cutoff to source and source image, regardless of distribution or trim specified.




#### Acu-Aim<sup>™</sup> Precision Aiming

Aculux delivers a smooth, effortless aiming session. The precision geared aiming provides 45° vertical adjustment and 370° rotation. The optimized center-beam optics results in highly efficient, low brightness apertures absent of glare or flash.



#### Tru-Line<sup>™</sup> Precision Installation

A precise design starts with a precise installation. The patented Pro-VI<sup>™</sup> bar hangers, coupled with patented +/-1/2" aperture translation and +/- 45° aperture rotation makes perfect fixture to fixture alignment achievable.



Superior Wall Wash Uniformity

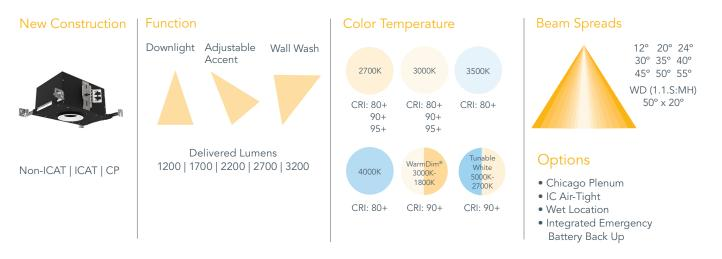
New redesigned asymmetric lensed wall wash luminaire, delivers exceptional uniformity ceiling to floor.



#### **Translating Optical Assembly**

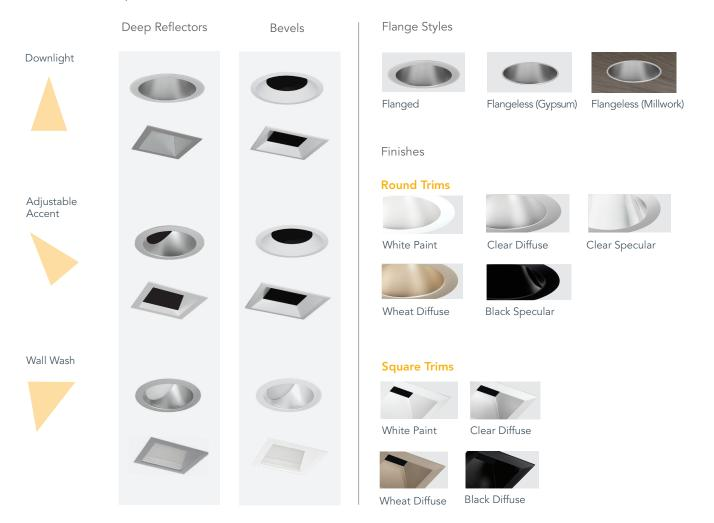
With the patented translating optical assembly, center-beam optics and 45° visual cutoff is maintained regardless of ceiling thickness.

## **AX4 Series**



## Precision Crafted Trims for Precisely Quiet Ceilings

Aculux offers a variety of trims in multiple finishes to coordinate with virtually any architectural interior. Available in flanged or flangeless, AX series trims integrate seamlessly and discreetly into any ceiling and are available in spun aluminum reflectors or die-cast bevels.





### Aculux is precision defined...



Aculux precision luminaires have a well-deserved reputation for quality and innovation in the world of architectural lighting. They were among the first to offer discreet LED recessed adjustables featuring precision geared aiming and field interchangeable optics. Aculux precision recessed luminaires have always led the industry, delivering the highest center beam candle power and lumens from smaller apertures while maintaining quiet ceilings that blend seamlessly into the architecture. Aculux: From residential to hospitality to commercial interiors, providing an added touch of elegance and sophistication that lights up a room.

## The Aculux Family



AX Series Comprised of 2", 3", and 4" apertures, AX series is the most precise and high performing family of recessed downlights, designed for the most discerning lighting designers.



Initia™

Affordable, yet elegant... Initia is the only value architectural grade recessed family that delivers truly quiet ceilings.



lini™

A sophisticated, modern take on downlighting, Aculux lini delivers exceptional performance from a 1-inch linear form that blends seamlessly with the architecture.



