

FEATURES & SPECIFICATIONS

INTENDED USE — Recessed housing rated IC or Non-IC. For new construction only. Approved for all ceiling and wiring types. Approved for direct burial in insulation. **CONSTRUCTION** — Air-Tight standard. Tested to meet current energy codes. Aluminum housing with galvanized steel pan. Galvanized bar hangers span up to 24" o.c. and feature built in nailer and integral T-bar clips. Two locking screws hold fixture in position. Galvanized steel junction box with four built-in Romex clamps; five 1/2" and two 3/4" nominal knockouts with slots for pryout. Rated for through branch wiring. Maximum 4 (2 in, 2 out) No 12 AWG conductors. Rated for 90° C. Ground wire provided. Removable J-box doors for easy access. Trim retention (clips): Retaining clips riveted to top of reflector hold trim inside housing. Trim retention (TOR): Two-side mounted torsion springs on the trim and 2 receiving brackets in the can ensure a consistently tight fit with the ceiling. ELECTRICAL — Durable medium base porcelain socket with nickel plated copper alloy screw shell and contact. Socket clips to top of housing to prevent paint overspray in socket screw shell. Socket attaches to reflector to ensure proper and consistent lamp position. Thermal protection provided against improper lamp usage. 120 volts only. **INSTALLATION** — Air-Tight housing suitable for air-tight installations. 2 x 8 wood joist or T-bar installation. Expandable bar hangers allow for off center mounting in wood joist or T-bar ceilings. Length of 25¼" maximum 13¼" minimum or cut to fit 9" on center joist construction. Vertical adjustment of housing allows for flush mounting with ceiling face.

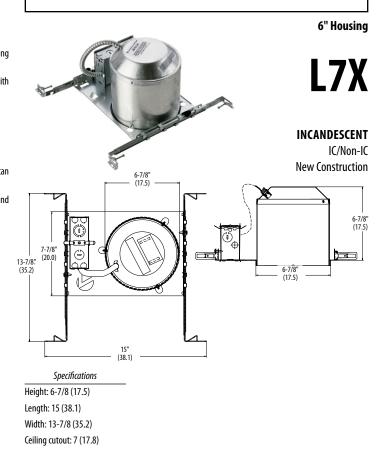
Suitable to ceilings up to 1-1/2" thick.

LISTINGS — UL Listed to US and Canadian safety standards.

Damp location listing. (See trim selection for wet location listing).

WARRANTY — 1-year limited warranty. Complete warranty terms located at www.acuitybrands.com/support/warranty/terms-and-conditions_

Note: Actual performance may differ as a result of end-user environment and application. All values are design or typical values, measured under laboratory conditions at 25 °C. Specifications subject to change without notice.



All dimensions are inches (centimeters) unless otherwise specified.

ORDERING INFORMATION For shortest lead times, configure product using **bolded options**.

L7X			
Series	Options	Packaging	
17X	Shipped installed in fixture PHC Poke-home wire connectors GSKT Foam gasketing, aids in air-tight installation	R6Resale pack of sixUUnit (non-stock)	

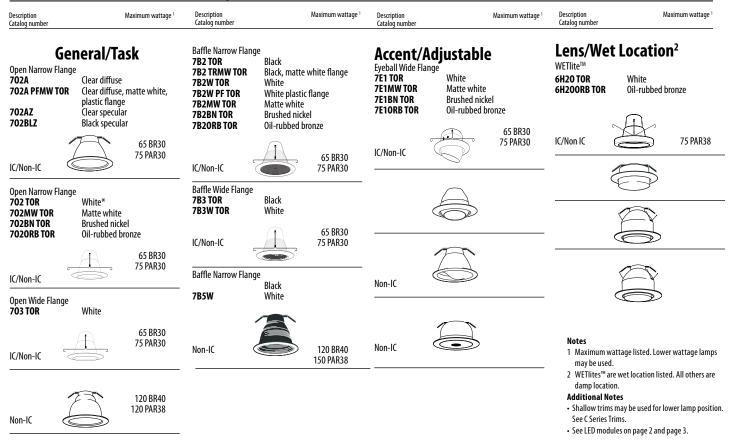
Accessories: Order as separate catalog number.				
ATK6 R6	6" Air-tight trim kit			
HS6875	6-7/8" hole saw			
CTR6	6" goof ring, white (8-3/4" 0.D.)			

Example: L7X R6

Туре

Notes

L7X 6" New Construction Housing




P Series Open and Baffle Wide Flange LED Modules (Wet Location)



Example: 6BP TRMW LED 27K 90CRI

				x <i>b</i>
Series/Finish		Lamp	CCT/CRI/W/Lumens ²	Voltage
6BPMW [‡]	6" Baffle LED module, matte white	LED	(blank) 3000 K / 83 CRI / 8.9W / 620	L (blank) 120V
6BP TRMW	6" Baffle LED module, black baffle, matte white flange		27K 90CRI 2700 K / 93 CRI / 11.2W / 600	DL
6BPBN	6" Baffle LED module, brushed nickel		30K 90CRI 3000 K / 93 CRI / 11.2W / 600	DL
6BPORB	6" Baffle LED module, oil-rubbed bronze			
60PA	6" Open LED module, clear diffuse		(blank) 3000 K / 83 CRI / 15.2W / 950	DL
60PAZ	6" Open LED module, clear specular	HL LED	27K 90CRI 2700 K / 93 CRI / 16.5W / 860	DL
60PA TRMW	6" Open LED module, clear diffuse, matte white flange		30K 90CRI 3000 K / 93 CRI / 16.5W / 860	DL
60PAZ TRMW	6" Open LED module, clear specular, matte white flange			

[‡] These configurations are energy star rated.



2 Total system delivered lumens.

E Series Baffle Wide Flange LED Modules (Wet Location)



Example: 65BEMW LED 27K L7X¹

ORDERING INFORMATION

For shortest lead times, configure products using **bolded options**.

	LED		
Series/Finish	Lamp	CCT / CRI / W / Lumens ²	Voltage
65BEMW [#] 5" / 6" Baffle LED module, matte white	LED	27K 90CRI 2700 K / 93CRI / 10.3W / 650L 30K 90CRI 3000 K / 93CRI / 10.1W / 690L 40K 90CRI 4000 K / 93CRI / 10.4W / 770L	(blank) 120V

⁺ These configurations are energy star rated.

Notes

L7X housing ordered on a separate line.
Total system delivered lumens.

🧶 LITHONIA LIGHTING

LED Gimbal Module (Damp location)



Example: 6G1MW LED

ORDERING INFORMATION For shortest lead times, configure products using bolded options .				L7X ¹	
6G1 [‡]		LED			
Series/Finish		Lamps	CCT / CRI / W / Lumens⁴	Voltage	
Series 6G1 6" Gimbal Module	Finish MW Matte white MB Matte black ² BN Brush nickel ³ ORB Oil-rubbed bronze	LED	27K 90CRI 2700 K / 92CRI / 11.9W / 720L 30K 90CRI 3000 K / 92CRI / 12.2W / 750L 40K 90CRI 4000 K / 95CRI / 11.6W / 770L	(blank) 120V	

⁺ These configurations are energy star rated.

Notes

- 1 L7X housing ordered on a separate line.
- 2 Matte black is available in 30K only.
- 3 Brush Nickel is available in 27K and 30K only.
- 4 Total system delivered lumens.

LED iGimbal Module (Damp location)



Example: 6iGMW LED 30K 90CRI

ORDERING INFORMATION For shortest lead times, configure products using bolded options .				
6iG [‡]		LED		
Series/Finish		Lamps	CCT / CRI / W / Lumens ²	Voltage
<u>Series</u> 6iG 6" Gimbal Module	<u>Finish</u> MW Matte white	LED	27K 90CRI 2700 K / 92CRI / 11.9W / 720L 30K 90CRI 3000 K / 92CRI / 12.2W / 750L 40K 90CRI 4000 K / 95CRI / 11.6W / 770L	(blank) 120V

⁺ These configurations are energy star rated.

Notes

1 Total system delivered lumens.

🧶 LITHONIA LIGHTING