JUNO

Project:

Location:

Fixture Type:

TRAC-LITES 120V PAR16/MR16 GU10 SERIES R711, R712, R714, R715 **R717** and **R718**

Contact/Phone:

BABA BAA

D2.1.10

PRODUCT DESCRIPTION

Lampholder Ceramic base twist-and-lock GU10 socket with nickel plated contacts.

Aiming 90° vertical aiming capability and 358° rotation.

Adapter Copper alloy contacts provide precise spring action ● True, positive electrical ground ● On/off switch included ● Patented embossed polarity arrows on bottom of adapter • Spring-loaded locking latch with embossed polarity arrows secures track light to track • Compatible with both Trac-Lites and Trac-Master track • "Pull-up" contact to up position for use on Trac-Master two-circuit track.

Government Procurement

BAA – Buy America(n) Act: Product qualifies as a domestic end product under the Buy American Act as implemented in the FAR and DFARS. Product also qualifies as manufactured in the United States under DOT Buy America regulations.

BABA – Build America Buy America: Product qualifies as produced in the United States under the definitions of the Build America, Buy America Act.

Please refer to <u>www.acuitybrands.com/buy-american</u> for additional information.

Labels UL/CUL listed.

Note: Actual performance may differ as a result of end-user environment and application. Specifications subject to change without notice.

Line Voltage GU10 Open Back Spotlight

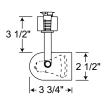
Construction Drawn steel housing with die-formed steel yoke.

Catalog Number	Finish	Lamp
R711 WH	White	120V, 35-50W PAR16/MR16 GU10
R711 BL	Black	120V, 35-50W PAR16/MR16 GU10

Line Voltage GU10 Round Back Cylinder

Construction Drawn steel housing with die-formed steel yoke.

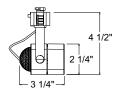
Catalog Number	Finish	Lamp
R712 BL	Black with Black Bezel	120V, 35-50W PAR16/MR16 GU10

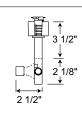


Line Voltage GU10 Cast Cube

Construction Drawn steel housing with die-formed steel yoke.

Catalog Number	Finish	Lamp
R714 WH	White	120V, 35-50W PAR16/MR16 GU10
R714 BL	Black	120V, 35-50W PAR16/MR16 GU10
R714 SC	Satin Chrome	120V, 35-50W PAR16/MR16 GU10
R714 BZ	Painted Bronze	120V, 35-50W PAR16/MR16 GU10









D2.1.10

3 11/16"

TRAC-LITES 120V PAR16/MR16 GU10 SERIES R711, R712, R714, R715 R717 and R718

Line Voltage GU10 Flare

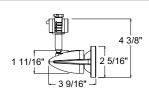
Construction Drawn steel housing with machined steel stem.

Catalog Number	Finish	Lamp
R715 WH	White	120V, 35-50W PAR16/MR16 GU10
R715 BL	Black	120V, 35-50W PAR16/MR16 GU10
R715 SC	Satin Chrome	120V, 35-50W PAR16/MR16 GU10
R715 BZ	Painted Bronze	120V, 35-50W PAR16/MR16 GU10

Line Voltage GU10 Odyssey

Construction Die cast aluminum hosing with machined steel stem.

Catalog Number	Finish	Lamp
R717 WH	White	120V, 35-50W PAR16/MR16 GU10
R717 SC	Satin Chrome	120V, 35-50W PAR16/MR16 GU10



Ĩ

3 7/16"-

1 3/8" 🖯

Line Voltage GU10 Bell

Construction Die cast aluminum housing and swivel arm • Deep lamp regression and spun aluminum step baffle to reduce glare.

Catalog Number	Finish	Lamp
R718 BZ	Oil Bronze	120V, 35-50W PAR16/MR16 GU10

