Project:

Fixture Type:

Location:

Contact/Phone:

TRAC-MASTER®

Avant Garde

T387L G2

46W VERTICAL CYLINDER LED



T387L G2 BABA BAA

PRODUCT DESCRIPTION

The classic, simple appearance of the Vertical Cylinder LED fixtures offers a fresh take on a traditional aesthetic. The subtle elegance is carried through the entire design producing an understated charm. The 46W Vertical Cylinder LED fixtures have integral TIR optics which enable uniform spot, narrow flood, flood or wide flood distributions to be achieved. These fixtures have an integral, bayonet-mounted accessory holder that accommodates up to two accessories if desired. The 46W Vertical Cylinder LED can deliver up to 4651 lumens, at efficacies up to 101LPW and having a rated life of 50,000 hours. Available in 2700K, 3000K, 3500K and 4000K color temperatures, the white light 46W Vertical Cylinder LED is compatible with all Juno line voltage track and wide adapter accessories.



PRODUCT SPECIFICATIONS

Construction All-metal housing and custom designed concealed heat sink provides outstanding thermal management, yielding 70% average lumen maintenance at 50,000 hours of operation • Passively-cooled design – no moving parts to break or wear-out • Extruded aluminum vertically mounted LED driver housing • Concealed fixture wiring for a clean aesthetic • Fashionable, elegant design complements any decor • Available in white, black and silver painted finishes.

LED High performance LED array provides outstanding reliability, performance and color quality/consistency • 2700K, 3000K, 3500K or 4000K white phosphor high performance LEDs • Chromaticity range within a 3-step MacAdam Ellipse • 80 CRI minimum on standard product • Optional high CRI versions offer 90 CRI minimum • Optional SpectralWhite versions are also available which make whites appear naturally brilliant and render colors more richly.

Driver Assembled in a side-mount vertical housing to minimize overall fixture footprint • Insulating air gap between driver and LED light engine optimizes thermal operation • Provides quiet operation with or without dimming • 120V versions only are standard dimming-compatible using high quality, factory approved reverse phase ELV dimmers - see <u>T387LG2-DIM</u> • Solid state electronic, Class 2 compliant • Integral overcurrent and short circuit protection • Class B FCC Part 15 rated.

Optics Interchangeable computer-designed custom TIR optics available in four factory-configured beam spreads • One TIR optic provided with fixture (as specified in catalog number) • Accessory optics available to enable beam changes in the field • Beam patterns can be altered as desired using a variety of available light control accessories.

desired using a variety of available light control accessories. Juno Universal Track Adapter Universally compatible with both Trac-Master 1-circuit or 2-circuit track, Trac-Lites track, monopoints and special mountings • Also UL Recognized for use on ConTech® IT Series track • Oversized track adapter for greater mounting stability • Copper alloy contacts provide precise spring action – no arcing and will not take a set • True, positive electrical ground • On/off switch included • Patented embossed polarity arrows on bottom of adapter • Spring-loaded positive latch with embossed polarity arrows secures track light to track • Two-position power contact provided for two-circuit application. Alternate TEK/HTEK Track Adapter Compatible with either Juno TEK or HTEK track systems • System specific and assembled to track fixture • Integrally polarized construction to prevent reverse installation – only allows insertion in proper orientation • Rotary circuit selector enables simple switching between circuits • Integral on/off switch enables individual fixtures to be switched for servicing.

Alternate GTYPE Track Adapter Compatible with track systems based on GES type track, including Lithonia LT Commercial Track (not LTS type) • System specific and assembled to track fixture • Consult factory for additional information. Alternate HTYPE Track Adapter Compatible with track systems which use a H-type track adapter, including Lithonia LTS Decorative Track (not LT type) • System specific and assembled to track fixture • Two-position power contact provided for two-circuit application • Consult factory for orditional information. additional information.

Alternate LTYPE Track Adapter Compatible with track systems which use a L-type track adapter • System specific and assembled to track fixture • Two-position power contact provided for two-circuit application • Consult factory for additional information.

Accessory Holder Integral to fixture design • Die cast aluminum construction • Precision bayonet mounting • Accommodates up to two accessories if desired.

Aiming 360° horizontal coverage • Greater than 90° vertical aiming capability. Labels UL and C-UL Listed • 90 CRI versions are DesignLights Consortium® Qualified; HTEK option excluded • 90CRI and SPW versions can be used to comply with California Title 24, Part 6 high efficacy LED light source requirements • Union made • Assembled in U.S.A. **Government Procurement**

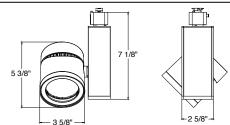
BAA – Buy America (n) Act: Product qualifies as a domestic end product under the Buy American Act as implemented in the FAR and DFARS. Product also qualifies as manufactured in the United States under DOT Buy America regulations.

BABA – Build America Buy America: Product qualifies as produced in the United States under the definitions of the Build America, Buy America Act. Please refer to www.acuitybrands.com/buy-american for additional information.

Warranty 5-year limited warranty. This is the only warranty provided and no other statements in this specification sheet create any warranty of any kind. All other express and implied warranties are disclaimed. Complete warranty terms located at: www.acuitybrands.com/support/warranty/termsand-conditions

Specifications subject to change without notice.

DIMENSIONS





ConTech is a registered trademark of ConTech Lighting.

T387L G2 **TRAC-MASTER®**

Avant Garde **46W VERTICAL CYLINDER LED** T387L G2

ORDERING INFORMATION

Ordering Example: T387L G2 30K 90CRI PDIM NFL SL

Series		Mounting	g Adapter Type	Gene	ration	Color Temperature		Color Rendering Index	
T387L	46W Vertical Cylinder LED	(Blank)	Juno Universal 120V Track Adapter	G2	Generation 2	27K	2700K	80CRI	80 CRI
		HTEK ¹	HTEK 277V Track Adapter			30К	3000K	90CRI	90 CRI
		TEK	TEK 120V Track Adapter			35K	3500K	SPW ²	SpectralWhite
		GTYPE	G-Type Track Adapter			40K	4000K		
		HTYPE	H-Type Track Adapter						
		LTYPE	L-Type Track Adapter						
		See page specificat	5 for Direct Canopy Mount Option (CPY) ions.						

Dimming Compatibility		Distrib	oution	Finish	
OFF 1	On/Off (Non-Dimming)	SP	Spot	BL	Black
PDIM	Phase Dimmable	NFL	Narrow Flood	SL	Silver
		FL	Flood	WH	White
		WFL	Wide Flood		

Accessories (Order Separately)							
HCLBL 300 SNOOTBL 275 EYEBROWBL 275 CGF 275	Hexcell Louver - Black Snoot - Black Eyebrow - Black Color Glass Filter	DGF 275 UVF 275 DIFF 275	Dichroic Glass Filter UV Filter Diffusion Lens	Solite 275 Prism 275 Lspread 275 T40N ³	Uniformity Lens (Solite) Prismatic Spread Lens Linear Spread Lens Monopoint Canopy	TIR3 SPT TIR3 NFLD TIR3 FLD TIR3 WFLD	TIR Optic – Spot TIR Optic – Narrow Flood TIR Optic – Flood TIR Optic – Wide Flood

See specification sheet <u>D1.2.2</u> for details.

Other accessories can be found on specification sheet D1.2.0.

Notes:

Notes: 1 HTEK versions available with OFF option only, and OFF option only available with HTEK version only; if HTEK is selected, fixture is not DLC qualified. 2 3000K and 3500K only. 3 Add finish code to complete catalog number (Example: T40N WH).

JUNO[®]

T387L G2 **TRAC-MASTER®**

Avant Garde

46W VERTICAL CYLINDER LED T387L G2

PERFORMANCE DATA¹

Catalog Number	Input Voltage	Input Watts (Typical)	Lumens	Efficacy (LPW)	Rated Life (Hours)
T387L G2 27K 80CRI PDIM SP	120V	46.0	4247	92	50,000
T387L G2 27K 80CRI PDIM NFL	120V	46.0	4302	94	50,000
T387L G2 27K 80CRI PDIM FL	120V	46.0	4287	93	50,000
T387L G2 27K 80CRI PDIM WFL	120V	46.0	4204	91	50,000
T387L G2 27K 90CRI PDIM SP	120V	46.0	3659	80	50,000
T387L G2 27K 90CRI PDIM NFL	120V	46.0	3706	81	50,000
T387L G2 27K 90CRI PDIM FL	120V	46.0	3694	80	50,000
T387L G2 27K 90CRI PDIM WFL	120V	46.0	3621	79	50,000
T387L G2 30K 80CRI PDIM SP	120V	46.0	4408	96	50,000
T387L G2 30K 80CRI PDIM NFL	120V	46.0	4465	97	50,000
T387L G2 30K 80CRI PDIM FL	120V	46.0	4450	97	50,000
T387L G2 30K 80CRI PDIM WFL	120V	46.0	4363	95	50,000
T387L G2 30K 90CRI PDIM SP	120V	46.0	3753	82	50,000
T387L G2 30K 90CRI PDIM NFL	120V	46.0	3801	83	50,000
T387L G2 30K 90CRI PDIM FL	120V	46.0	3788	82	50,000
T387L G2 30K 90CRI PDIM WFL	120V	46.0	3714	81	50,000
T387L G2 30K SPW PDIM SP	120V	46.0	3925	85	50,000
T387L G2 30K SPW PDIM NFL	120V	46.0	3976	86	50,000
T387L G2 30K SPW PDIM FL	120V	46.0	3962	86	50,000
T387L G2 30K SPW PDIM WFL	120V	46.0	3885	84	50,000
T387L G2 35K 80CRI PDIM SP	120V	46.0	4509	98	50,000
T387L G2 35K 80CRI PDIM NFL	120V	46.0	4567	99	50,000
T387L G2 35K 80CRI PDIM FL	120V	46.0	4552	99	50,000
T387L G2 35K 80CRI PDIM WFL	120V	46.0	4463	97	50,000
T387L G2 35K 90CRI PDIM SP	120V	46.0	3967	86	50,000
T387L G2 35K 90CRI PDIM NFL	120V	46.0	4019	87	50,000
T387L G2 35K 90CRI PDIM FL	120V	46.0	4005	87	50,000
T387L G2 35K 90CRI PDIM WFL	120V	46.0	3927	85	50,000
T387L G2 35K SPW PDIM SP	120V	46.0	3967	86	50,000
T387L G2 35K SPW PDIM NFL	120V	46.0	4019	87	50,000
T387L G2 35K SPW PDIM FL	120V	46.0	4005	87	50,000
T387L G2 35K SPW PDIM WFL	120V	46.0	3927	85	50,000
T387L G2 40K 80CRI PDIM SP	120V	46.0	4592	100	50,000
T387L G2 40K 80CRI PDIM NFL	120V	46.0	4651	101	50,000
T387L G2 40K 80CRI PDIM FL	120V	46.0	4635	101	50,000
T387L G2 40K 80CRI PDIM WFL	120V	46.0	4545	99	50,000
T387L G2 40K 90CRI PDIM SP	120V	46.0	4055	88	50,000
T387L G2 40K 90CRI PDIM NFL	120V	46.0	4108	89	50,000
T387L G2 40K 90CRI PDIM FL	120V	46.0	4094	89	50,000
T387L G2 40K 90CRI PDIM WFL	120V	46.0	4014	87	50,000

ELECTRICAL DATA

Input Voltage	120V	277V
Input Current (max.)	0.43A	0.18A
Power Factor	>0.99	>0.97
T.H.D.	<10%	<20%

Notes: 1 Performance data, including Rated Life, is based on measurements of an individual fixture operating at 120V in a 25°C ambient.

TRAC-MASTER[®]

Avant Garde

46W VERTICAL CYLINDER LED

T387L G2

PHOTOMETRICS

JUNO

CBCP • Centerbeam candlepower FOR VERTICAL AIMING ANGLES FOR HORIZONTAL AIMING ANGLES FC • Footcandles at beam center (aim point) In vertical aiming applications, aim point (X) is determined by dividing distance from the wall (D) by the tangent of the desired aim angle (A) (0.5774 for 30°, 1.0 for 45°, 1.732 for 60°). **Horizontal Aiming Angles** Vertical Aiming Angles A $\left| \right\rangle$ 45° 0° 30° 30° 60° Beam Beam Rated Type Spread Fixture Life CBCP ΜН FC W FC L W D FC Х L W FC Х L W D FC Х Т W 173 3.2 3.2 112 4.2 3.7 5 169 8.7 4.7 2.3 479 5.0 2.3 1.6 10 220 5.8 3.0 2.6 Vertical SP 13° 50000 33884 14 132 2.7 2.7 153 4.2 118 10.4 5.6 333 6.0 1.9 12 6.9 3.1 Cylinder 16 3.6 3.6 86 4.8 6 3.6 46W LED 18 105 4.1 4.1 68 5.4 4.7 7 86 12.1 6.6 3.2 244 7.0 3.2 2.2 14 112 8.1 4.2 3.7 30K, 80CŔI 20 85 4.5 4.5 55 6.1 5.2 8 66 13.9 7.5 3.6 187 8.0 3.7 2.6 16 86 9.2 4.8 4.2 Spot 22 70 5.0 5.0 45 5.7 9 52 15.6 8.5 4.1 148 9.0 4.1 2.9 18 68 10.4 5.4 4.7 6.7 173 4.7 3 236 668 3.0 2.7 1.9 307 3.5 3.5 3.0 8 266 3.5 3.5 4.0 5.2 6.1 2.6 6 Vertical NFL 25° 50000 17010 Cylinder 10 170 4.4 4.4 110 5.9 5.0 4 133 6.9 8.1 3.5 376 4.0 3.7 2.5 8 173 4.6 4.7 4.0 46W LED, 12 118 52 52 77 71 60 85 8.7 102 44 241 5.0 46 31 10 110 58 5.9 50 5 30K, 80CRI 14 87 56 8.3 7.0 59 10.4 12.2 5.2 167 6.0 5.5 3.7 12 77 7.1 6.0 6.1 6.1 6 6.9 Narrow Flood 9.5 43 12.1 123 16 66 7.0 7.0 43 8.1 7 14.2 6.1 7.0 6.4 4.3 14 56 8.1 8.3 7.0 2 282 798 2.9 235 251 3.9 163 5.4 3.5 2.6 2.0 1.8 5 29 3.8 3.9 4.5 7.7 4.5 Vertical FL 36° 50000 9033 6 120 125 5.2 11.5 3.9 355 3.0 4.4 163 3.5 4.5 Cylinder 7 184 4.6 4.6 6.3 5.3 3 2.8 6 5.4 46W LED, 141 5.2 7.2 71 6.9 15.4 200 4.0 5.9 3.7 7 120 4.0 6.3 5.3 8 5.2 92 6.0 4 5.2 30K, 80CRI 9 112 5.9 5.9 72 8.1 6.8 5 45 8.7 19.2 6.5 128 5.0 7.3 4.6 8 92 4.6 7.2 6.0 Flood 10 90 6.5 59 9.0 7.5 6 31 10.4 23.1 7.8 89 6.0 8.8 5.5 9 79 5.2 8.1 6.8 6.5 196 2.0 3.5 4.2 427 2.0 3.0 3 349 1.7 4.7 3.7 56° 50000 4 302 4.2 4.2 6.2 4.9 151 5.9 WFL 4835 Vertical ** 97 274 2.5 196 Cylinder 5 193 53 5.3 126 7.8 6.1 25 43 5.3 7.3 3.7 4 23 6.2 4.9 ** 46W LED 87 3.0 190 3.0 126 2.9 134 9.3 7.3 67 52 6.3 8.8 4.5 5 7.8 6.1 6 6.3 6.3 30K, 80CŔI ** 87 7 99 7.4 7.4 64 10.9 8.5 3.5 49 6.1 7.4 140 3.5 10.3 5.2 6 3.5 9.3 7.3 Wide Flood ** 8 76 8.5 8.5 49 12.4 9.8 4.0 38 6.9 8.5 107 4.0 11.7 6.0 7 64 4.0 10.9 8.5

**Due to steep aiming angle, length of beam extends beyond 25'.

CRI/CCT Multiplier					
CRI	ССТ	Multiplier			
	27K	0.96			
00	30K	1.00			
80	35K	1.02			
	40K	1.04			
	27K	0.83			
90	30K	0.85			
90	35K	0.90			
	40K	0.92			
SPW	30K	0.89			
SPVV	35K	0.90			

ScuityBrands.

Project:

Fixture Type:

Location:

Contact/Phone:

TRAC-MASTER® Avant Garde **46W VERTICAL CYLINDER LED** T387L G2



DIRECT CANOPY MOUNT

PRODUCT DESCRIPTION

The classic, simple appearance of the Vertical Cylinder LED fixtures offers a fresh take on a traditional aesthetic. The subtle elegance is carried through the entire design producing an understated charm. The 46W Vertical Cylinder LED fixtures have integral TIR optics which enable uniform spot, narrow flood, flood or wide flood distributions to be achieved. These fixtures have an integral, bayonet-mounted accessory holder that accommodates up to two accessories if desired. The 46W Vertical Cylinder LED can deliver up to 4651 lumens, at efficacies up to 101LPW and having a rated life of 50,000 hours. The Canopy Mount version is designed to mount over a standard j-box and is available with a variety of performance options including 277V operation, phase-dimming, and 0-10V dimming.



T387L G2

PRODUCT SPECIFICATIONS

Construction All-metal housing and custom designed concealed heat sink provides outstanding thermal management, yielding 70% average lumen maintenance at 50,000 hours of operation • Passively-cooled design – no moving parts to break or wear-out • Extruded aluminum vertically mounted LED driver housing • Concealed fixture wiring for a clean aesthetic • Fashionable, elegant design complements any decor • Available in white or black painted finishes.

LED High performance LED array provides outstanding reliability, performance and color quality/consistency • 2700K, 3000K, 3500K or 4000K white phosphor high performance LEDs • Chromaticity range within a 3-step MacAdam Ellipse • 80 CRI minimum on standard product • Optional high CRI versions offer 90 CRI minimum • Optional SpectralWhite versions are also available which make whites appear naturally brilliant and render colors more richly.

Electrical/Driver Multi-volt (120-277V, 50/60Hz) phase-dimmable or 0-10V dimmable driver mounted in a vertical driver housing and assembled to a slim canopy • 0-10V dimming requires two (2) additional low-voltage wires to be pulled.

Dimming MVOLT versions are phase-dimmable (120V only) down to 10% or less using high quality, factory-approved dimmers - see <u>T387LG2-</u> <u>DIM</u> • MVOLT versions are also 0-10V dimmable down to as low as 1% and require two (2) additional low-voltage wires to be pulled.

Optics Interchangeable computer-designed custom TIR optics available in four factory-configured beam spreads • One TIR optic provided with fixture (as specified in catalog number) • Accessory optics available to enable beam changes in the field • Beam patterns can be altered as desired using a variety of available light control accessories.

Mounting Installs over a standard electrical j-box • Accent light is permanently, factory-assembled to the mounting canopy • Universal mounting plate accommodates octagon box and typical j-box mud rings • Mounting plate designed to be installed snug to mounting surface • May be ceiling or wall mounted in any orientation • Driver is assembled into vertical driver housing – see Dimensions section for canopy type and dimensions based on option selected • Canopy is securely tethered to mounting plate to facilitate wiring terminations.

Accessory Holder Integral to fixture design • Die cast aluminum construction • Precision bayonet mounting • Accommodates up to two accessories if desired.

Aiming 360° horizontal coverage • Greater than 180° vertical aiming capability.

Labels UL and C-UL Damp Location Listed • Union made • Assembled in U.S.A.

Government Procurement

BAA – Buy America(n) Act: Product qualifies as a domestic end product under the Buy American Act as implemented in the FAR and DFARS. Product also qualifies as manufactured in the United States under DOT Buy America regulations.

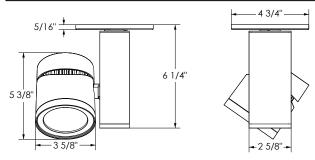
BABA – Build America Buy America: Product qualifies as produced in the United States under the definitions of the Build America, Buy America Act. Please refer to <u>www.acuitybrands.com/buy-american</u> for additional information.

Warranty 5-year limited warranty. This is the only warranty provided and no other statements in this specification sheet create any warranty of any kind. All other express and implied warranties are disclaimed. Complete warranty terms located at: www.acuitybrands.com/support/warranty/termsand-conditions

Note: Actual performance may differ as a result of end-user environment and application. All values are design or typical values, measured under laboratory conditions at 25 °C.

Specifications subject to change without notice.

DIMENSIONS





TRAC-MASTER® Avant Garde **46W VERTICAL CYLINDER LED** T387L G2 **DIRECT CANOPY MOUNT**

ORDERING INFORMATION

Ordering Example: T387L CPY G2 30K 80CRI MVOLT NFL BL

T387L G2

Series	Mounting Adapter Type	Generation	Color Temperature	Color Rendering Index	Input Voltage ²
T387L 46W Vertical Cylinder LED	CPY Canopy Mounting	G2 Generation 2	27K 2700K 30K 3000K 35K 3500K 40K 4000K	80CRI80 CRI90CRI90 CRISPW1SpectralWhite	MVOLT 120V/277V Operation

Distrib	oution	Finish	
FL	Spot Narrow Flood Flood Wide Flood	BL Black WH White	

ſ

Т

٦

Accessories (Order Separately)							
HCLBL 300 SNOOTBL 275 EYEBROWBL 275 CGF 275	Hexcell Louver - Black Snoot - Black Eyebrow - Black Color Glass Filter	DGF 275 UVF 275 DIFF 275	Dichroic Glass Filter UV Filter Diffusion Lens	Solite 275 Prism 275 LSPREAD 275	Uniformity Lens (Solite) Prismatic Spread Lens Linear Spread Lens	tir3 SPT Tir3 NFLD Tir3 FLD Tir3 WFLD	TIR Optic – Spot TIR Optic – Narrow Flood TIR Optic – Flood TIR Optic – Wide Flood

See specification sheet <u>D1.2.2</u> for details.

Other accessories can be found on specification sheet D1.2.0.

Notes: 1 3000K and 3500K only. 2 MVOLT option can be either phase-dimmed (120V) or 0-10V dimmed.

JUNO[®]

T387L G2 **TRAC-MASTER®**

Avant Garde

46W VERTICAL CYLINDER LED T387L G2

DIRECT CANOPY MOUNT

ELECTRICAL DATA					
Input Voltage	120V	277V			
Input Wattage (typ.)	43.8	44.0			
Input Current (max.)	0.41A	0.18A			
Power Factor	>0.99	>0.97			
T.H.D.	<10%	<20%			

PERFORMANCE DATA¹

Catalog Number	Input Voltage	Input Watts (Typical)	Lumens	Efficacy (LPW)	Rated Life (Hours)
T387L G2 27K 80CRI PDIM SP	120V	43.8	4247	92	50,000
T387L G2 27K 80CRI PDIM NFL	120V	43.8	4302	94	50,000
T387L G2 27K 80CRI PDIM FL	120V	43.8	4287	93	50,000
T387L G2 27K 80CRI PDIM WFL	120V	43.8	4204	91	50,000
T387L G2 27K 90CRI PDIM SP	120V	43.8	3659	80	50,000
T387L G2 27K 90CRI PDIM NFL	120V	43.8	3706	81	50,000
T387L G2 27K 90CRI PDIM FL	120V	43.8	3694	80	50,000
T387L G2 27K 90CRI PDIM WFL	120V	43.8	3621	79	50,000
T387L G2 30K 80CRI PDIM SP	120V	43.8	4408	96	50,000
T387L G2 30K 80CRI PDIM NFL	120V	43.8	4465	97	50,000
T387L G2 30K 80CRI PDIM FL	120V	43.8	4450	97	50,000
T387L G2 30K 80CRI PDIM WFL	120V	43.8	4363	95	50,000
T387L G2 30K 90CRI PDIM SP	120V	43.8	3753	82	50,000
T387L G2 30K 90CRI PDIM NFL	120V	43.8	3801	83	50,000
T387L G2 30K 90CRI PDIM FL	120V	43.8	3788	82	50,000
T387L G2 30K 90CRI PDIM WFL	120V	43.8	3714	81	50,000
T387L G2 30K SPW PDIM SP	120V	43.8	3925	85	50,000
T387L G2 30K SPW PDIM NFL	120V	43.8	3976	86	50,000
T387L G2 30K SPW PDIM FL	120V	43.8	3962	86	50,000
T387L G2 30K SPW PDIM WFL	120V	43.8	3885	84	50,000
T387L G2 35K 80CRI PDIM SP	120V	43.8	4509	98	50,000
T387L G2 35K 80CRI PDIM NFL	120V	43.8	4567	99	50,000
T387L G2 35K 80CRI PDIM FL	120V	43.8	4552	99	50,000
T387L G2 35K 80CRI PDIM WFL	120V	43.8	4463	97	50,000
T387L G2 35K 90CRI PDIM SP	120V	43.8	3967	86	50,000
T387L G2 35K 90CRI PDIM NFL	120V	43.8	4019	87	50,000
T387L G2 35K 90CRI PDIM FL	120V	43.8	4005	87	50,000
T387L G2 35K 90CRI PDIM WFL	120V	43.8	3927	85	50,000
T387L G2 35K SPW PDIM SP	120V	43.8	3967	86	50,000
T387L G2 35K SPW PDIM NFL	120V	43.8	4019	87	50,000
T387L G2 35K SPW PDIM FL	120V	43.8	4005	87	50,000
T387L G2 35K SPW PDIM WFL	120V	43.8	3927	85	50,000
T387L G2 40K 80CRI PDIM SP	120V	43.8	4592	100	50,000
T387L G2 40K 80CRI PDIM NFL	120V	43.8	4651	101	50,000
T387L G2 40K 80CRI PDIM FL T387L G2 40K 80CRI PDIM WFL	120V 120V	<u>43.8</u> 43.8	<u>4635</u> 4545	<u>101</u> 99	50,000
				88	50,000
T387L G2 40K 90CRI PDIM SP T387L G2 40K 90CRI PDIM NFL	120V 120V	43.8	<u>4055</u> 4108	88	50,000 50,000
T387L G2 40K 90CRI PDIM NPL T387L G2 40K 90CRI PDIM FL	120V 120V	43.8	4108	<u> </u>	
T387L G2 40K 90CRI PDIM FL	120V 120V	43.8	4094	<u> </u>	<u>50,000</u> 50,000
1307 L GZ 4UK YUCKI PDIM WFL	1201	43.0	4014	0/	30,000

Notes: 1 Performance data, including Rated Life, is based on measurements of an individual fixture operating at 120V in a 25°C ambient.

TRAC-MASTER[®]

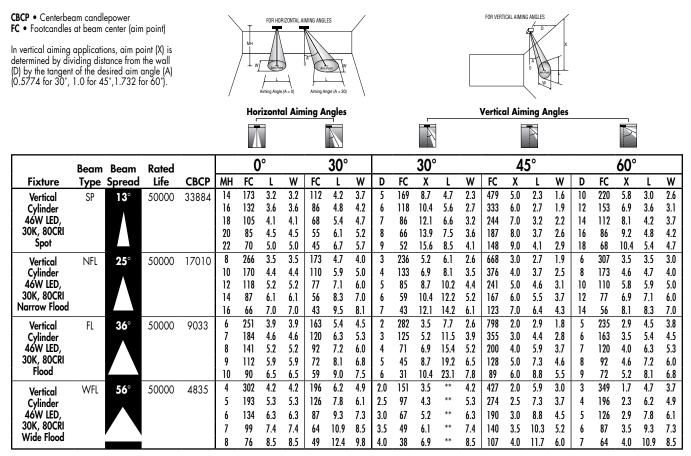
Avant Garde

46W VERTICAL CYLINDER LED

T387L G2 DIRECT CANOPY MOUNT

PHOTOMETRICS

JUNO



**Due to steep aiming angle, length of beam extends beyond 25'.

CRI/CCT Multiplier						
CRI	ССТ	Multiplier				
	27K	0.96				
80	30K	1.00				
80	35K	1.02				
	40K	1.04				
	27K	0.83				
90	30K	0.85				
90	35K	0.90				
	40K	0.92				
SPW	30K	0.89				
3846	35K	0.90				

ScuityBrands.